### University of Denver Digital Commons @ DU

All Publications (Colorado Legislative Council)

Colorado Legislative Council Research Publications

1-2005

# 0536 Colorado Tax Handbook: A Brief Summary of State Taxes in Colorado

Colorado Legislative Council

Follow this and additional works at: https://digitalcommons.du.edu/colc\_all

### **Recommended Citation**

Colorado Legislative Council, "0536 Colorado Tax Handbook: A Brief Summary of State Taxes in Colorado" (2005). *All Publications (Colorado Legislative Council)*. 567. https://digitalcommons.du.edu/colc\_all/567

This Article is brought to you for free and open access by the Colorado Legislative Council Research Publications at Digital Commons @ DU. It has been accepted for inclusion in All Publications (Colorado Legislative Council) by an authorized administrator of Digital Commons @ DU. For more information, please contact jennifer.cox@du.edu,dig-commons@du.edu.

0536 Colorado Tax Handbook: A Brief Summary of State Taxes in Colorado

This article is available at Digital Commons @ DU: https://digitalcommons.du.edu/colc\_all/567

### COLORADO TAX HANDBOOK



### Report to the Colorado General Assembly

### A Brief Summary of State Taxes in Colorado

Colorado Legislative Council Research Publication No.536 January 2005

### This booklet provides a brief summary of Colorado's tax system. Information is provided on total state taxes and on each tax levied by the state. Comparisons with other states are provided for Colorado's major tax sources. When applicable, federal tax rates are also provided.


20100100000

Revenues collected from a variety of sources, such as license and registration fees, permit fees, fines, court costs, interest earnings, Medicaid transfers, and the Colorado Lottery, are excluded from this report.

The 2004 version of the Colorado Tax Handbook differs from the 2002 edition. TABOR refund mechanisms that modify federal taxable income, provide state income tax credits, or reduce fees or sales taxes are omitted because the most recent. economic forecast by Legislative Council Staff indicates that taxpayers cannot file for most of these benefits until Calendar Year 2007.

Information on "Checkoff Colorado" is added. This program allows taxpayers to make voluntary contributions to designated programs when filing state income tax returns. In addition, two new sections are included. One section provides a brief glimpse of the state property tax relief programs available to senior citizens and the disabled. Frequent inquiries led to the addition of this section. Another section was added to provide at-a-glance information for some of the more commonly asked questions about Colorado's state taxes. State tax collection data are from the state Controller's Office and the Department of Revenue. The state-by-state rankings are based on tax collections per \$1,000 of personal income using data from the U.S. Census Bureau for FY 2003-04. This statistic is used because it provides a more accurate measure of the ability of taxpayers to pay taxes than a per capita measure. Finally, federal tax information in this publication is from the Internal Revenue Code.

The 2004 Colorado Tax Handbook was prepared by Jason Schrock and Ron Kirk of the Legislative Council Staff. Questions or comments about the content of this report may be directed to (303) 866-3521. This booklet is also available through the Internet at: http://www.state.co.us/gov\_dir/leg\_dir/Scrollpa ges/InterestScroll.htm.



### **Total State Tax Collections**

- --- Total taxes \$7.1 billion (100%)
- --- State ranking 50<sup>th</sup> (lowest)

### Selected State Taxes

- Individual income \$3.4 billion (48.5%)
- State ranking 29<sup>th</sup>
- Tax rate 4.63%
- Corporate income \$235.2 million (3.3%)
- State ranking 43<sup>rd</sup>
- Tax rate 4.63%
- Sales and Use \$1.9 billion (26.8%)
- State ranking 44<sup>th</sup>
- Tax rate 2.9%
- -- Cigarette \$53.8 million (0.8%)
- State ranking 46<sup>th</sup>
- Tax rate 84 cents per pack of 20
- -- Liquor \$30.9 million (0.4%)
- State ranking 43<sup>rd</sup>
- Tax rates -
  - 8¢ per gallon for beer (about 4.5¢ per six-pack)
    60.26¢ per liter for spirituous liquors
    13.33¢ per liter for Colorado wines
    8.33¢ per liter for other wines
- Motor fuel \$556.3 million (7.8%)
- --- State ranking 34th
- Tax rates -
  - 22¢ per gallon for gasoline 20.5¢ per gallon for diesel

- Estate \$47.2 million (0.7%)
   State ranking 34<sup>th</sup>
- Insurance premiums \$175.9 million (2.5%)
- State ranking 40<sup>th</sup>
- -- Severance \$119.1 million (1.7%)
- State ranking 15<sup>th</sup>

### State Income Tax Credits Claimed

- -- \$227.4 million individual credits
- -- \$16.7 million corporate credits

### State Income Tax Checkoff Programs

- 11 checkoff funds on 2004 state form
- -- \$1.5 million total contributions
- --- \$5.02 \$9.95 range for individual contributions

### **State Property Tax Relief Programs**

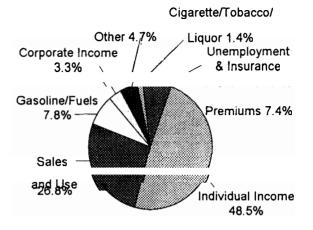
- Property Tax/Rent and Heat/Fuel Grant Program: rebates a portion of property taxes or rent and heating expenses for low-income elderly and disabled
- Property Tax Deferral Program: allows seniors to defer property taxes annually
- Colorado's Homestead Exemption: exempts a portion of the taxable value of a home from property taxes for qualifying seniors (scheduled to be reinstated in property tax year 2006)

### Table of Contents

State Tax Collections FY 2003-04 1
Cigarette Tax 3
Estate Tax
Fuel Tax Aircraft
Gaming Tax
Income Tax Corporate
Insurance Premiums Tax 23
Liquor Tax
Pari-Mutuel Racing Tax 27
Passenger-Mile Tax
Sales and Use Tax
Severance Tax
Specific Ownership Tax
Tobacco Products Tax
Unemployment Insurance Tax
Workers' Compensation Tax
State Property Tax Relief Programs
End Notes







Major Tax Source	Collections
	(in millions)
Individual Income	\$3,449.9
Sales and Use	1,908.3
Gasoline/Fuels	556.3
Corporate Income	235.2
Unemployment/Insurance Premiums	528.8
Cigarette/Tobacco/Liquor	96.7
Other	
	************
Total State Taxes	\$7,108.6

### Comparison with Other States, FY 2003-04:

### Total State Tax Collections (per \$1,000 income)

Rank	<u>Tax</u>
1	\$100.07
n/a	\$63.52
50	\$44.57
	l n/a

State Tax Collections FY 2003-04 ..... 1

### Ten-Year Comparison of Total Tax Revenues (\$ in millions)

	FY 1993-	94	FY 2003-04				
Tax Source	Revenues	% of Total	Revenues	% of Total			
Sales	\$1,036.6	25.1%	<b>\$1,</b> 771.0	24.9%			
Use	82.5	2.0%	137.3	1.9%			
Cigarette	57.0	1:4%	53.8	0.8%			
Tobacco	6.5	0.1%	12.0	0.2%			
Liquor	22.6	0.5%	30.9	0.4%			
Total Excise	\$1,204.2	29.1%	\$2,005.0	28.2%			
Individual Income	\$1,919.9	46.4%	\$3,449.9	48.5%			
Corporate	146.8	3.5%	235.2	3.3%			
Total Income	\$2,066.7	60.0%	\$3,685.1	61.8%			
Gas/Special Fuels	\$421.4	10.2%	\$556.3	7.8%			
Unemp. Insurance	206.3	5.0%	352.9	5.0%			
Insurance Premiums	101.9	2.5%	175.9	2.5%			
Gaming	40.3	1.0%	98.5	1.4%			
Estate	<b>33</b> .9	0.8%	47.2	0.7%			
Workers'	43.5	1.1%	577	0.704			
Comp.							
Severance	1.5 8.5	0.0%	119.1	1.7%			
		1					
Aviation (gallon tax)	10   <sup>1.0</sup>	0.0%	l ∩≊   0.0	0.0%			
Aviation (sales /use)	6.2	0.1%	10.7	0.2%			
Total Other Taxes	\$ 864.5	20.9%	\$1,418.5	20.0%			
Total Tax Revenues	\$4,136.4	100.0%	\$7,108.6	100.0%			



FY 2003-04 Collections: \$53.8 million.

Enacted: 1964.

**<u>Citations</u>**: Article X, Section 21, Colorado Constitution; Title 39, Article 28, Part 1, C.R.S., and Section 39-22-623, C.R.S.

<u>**Rate:**</u> Effective January 1, 2005, 84 cents per pack of 20.

Tax Base: Cigarettes.

<u>Administration</u>: Department of Revenue. Wholesalers pay tax on or before the  $10^{th}$  day of the month following the month of purchase.

**Disposition of Revenue:** The first 20 cents of the tax is credited to the General Fund after the requirements of the Old Age Pension Fund are satisfied. Local governments receive 27 percent of the gross proceeds from the first 20 cents of the tax. The remaining 64 cents is targeted for state and local health care and tobacco-related programs.

2 ..... State Tax Collections FY 2003-04

### Comparison with Other States, FY 2003-04:


### Cigarette and Tobacco Products (per \$1,000 income)

State	Rank	<u>Tax</u>
Rhode Island	1	\$3.36
U.S. Average	n/a	\$1.33
Colorado	46	\$0.41
Virginia	50	\$0.07

### Federal Tax Rates for 2004:

Large Cigarettes											81.9¢ per pack
Small Cigarettes										•	39.0¢ per pack

..... Cigarette Tax



FY 2003-04 Collections: \$47.2 million.

**Enacted:** 1980 (the estate tax replaced the inheritance tax, which was enacted in 1927).

Citations: Title 39, Article 23.5, C.R.S.

**<u>Rate</u>**: Based on the federal estate tax credit for state death taxes for the portion of the estate located in Colorado.<sup>1</sup>

<u>**Tax Base</u>**: Imposed on the transfer of the taxable estate of every deceased person who has an estate in Colorado.</u>

<u>Administration</u>: Department of Revenue. Taxes are due on or before the date the federal return is required to be filed.

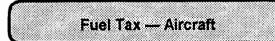
**Disposition of Revenue:** After the requirements of the Old Age Pension Fund are satisfied, the remainder is credited to the General Fund.

#### Comparison with Other States, FY 2003-04:

### Estate Tax Collections (per \$1,000 income)

State	<u>Rank</u>	Tax
Pennsylvania	1	\$1.71
U.S. Average	n/a	\$0.67
Colorado	34	\$0.32
Alaska	50	<b>\$</b> 0.10

Federal Exemption for 2004: The first \$1.5 million of a taxable estate is exempt.



FY 2003-04 Collections: \$11.5 million.

Enacted: 1988,

<u>Citations</u>: Article X, Section 18, Colorado Constitution; Sections 39-27-102 (1) (a) (IV) (A) and 39-26-104 and 202, C.R.S.

Rates: Vary by fuel type as follows:

Fuel	Tax Rate
Gallonage Tax: Aviation gasoline Aviation jet fuel	

<u>**Tax Base</u>**: Gasoline used in general aviation is only subject to the gallonage  $\tan^2$  Jet fuel used for commercial air transportation is only subject to the state sales tax. Jet fuel used for private, non-commercial aviation purposes is subject to the sales and gallonage tax.</u>

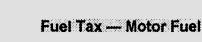
Administration: Department of Revenue. Distributors and users pay tax on or before the 25<sup>th</sup> day of the month for the preceding month's sales.

<u>Disposition of Revenue</u>: Credited to the Aviation Fund.

#### Federal Tax Rates for 2004:

Aviation Gasoline19.4¢ per gallonAviation Jet Fuel21.9¢ per gallon

6 ..... Fuel Tax — Aircraft





### FY 2003-04 Collections: \$556.3 million

Enacted: 1919.

<u>Citations</u>: Article X, Section 18, Colorado Constitution; Title 39, Article 27, Part 1, C.R.S.

Rates: Vary by type of fuel as follows:

Motor Fuel Tax Rate

<u>**Tax Base</u>:** Gasoline, gas blends, and special fuels including diesel, biodiesel, kerosene, liquified petroleum gases, and natural gas.</u>

Administration: Department of Revenue. Distributors and users pay tax on or before the 25<sup>th</sup> day of the month for the preceding month's sales.

**Disposition of Revenue:** Credited to the Highway Users Tax Fund (HUTF). Moneys for FY 2003-04 were distributed as follows:

Distribution FY 2003-04	Amount
(	in millions)
First 7 cents State Highway Fund (65%)	
Counties (26%)	
Aubiotal cents	
State Highway Fund (60%) Counties (22%)	\$231.8 85.0
Cities (18%)	
Subtotal	
Total Distributions	


#### Comparison with Other States, FY 2003-04:

Motor Fuel Tax Collections (per \$1,000 income)

State	Tax	
Montana <b>Colorado</b>	34	\$8.35 <b>\$3.81</b>
U.S. Average New York	n/a 50	<b>\$</b> 0.76

### Federal Tax Rates for 2004:

Gasoline	18.4¢ per gallon
Gasohol (10% blend)	13.2¢ per gallon
Special Fuels (diesel)	24.4¢ per gallon



FY 2003-04 Collections (gross): \$98.5 million.

Enacted: 1991.

<u>**Citations:**</u> Article XVIII, Section 9, Colorado Constitution; Title 12, Article 47.1, C.R.S.

**<u>Rates</u>**: Tax rates are set by the Colorado Limited Gaming Control Commission.

### Adjusted Gross Proceeds Tax Rate

\$2,000,000 and less	0.25%
\$2,000,001 to \$4,000,000	2%
\$4,000,001 to \$5,000,000	4%
\$5,000,001 to \$10,000,000	. 11%
\$10,000,001 to \$15,000,000	. 16%
\$15,000,001 and over	. 20%

Tax Base: Adjusted Gross Proceeds (AGP).

Administration: Division of Gaming within the Department of Revenue. Taxes are collected monthly and due by the 15<sup>th</sup> day of the month following the end of the tax month.

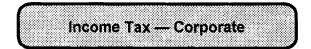
**Disposition of Revenue:** After administrative expenses, moneys are credited to the Limited Gaming Fund. The state constitution provides that moneys in the fund be allocated as follows: 28 percent to the State Historical Fund; 12 percent to Gilpin and Teller Counties; 10 percent to Central City, Black Hawk, and Cripple Creek; and the remaining 50 percent to the General Fund or any other fund the legislature designates.

Distribution FY 2003-04	Amount
	(in millions)
State Historical Fund (28.0%)	<b>\$25</b> .9
Counties (12.0%)	11.1
Towns (10.0%)	9.2
General Fund (43.5%)	40.2
Local Government Fund $(6.5\%)^3$	6.0
State Highway Fund (0.0%) <sup>4</sup>	0.0
Tourism Promotion Fund $(0.0\%)^5$	0.0
Total Net Distributions (100.0%)	<b>\$</b> 92.4
Administrative Costs	6.1
Total Collections	\$98.5

<u>Comparison with Other States</u>: Including Colorado:

- 11 states have gaming casinos;
- 24 states have Indian gaming casinos; and
- 43 states have pari-mutuel wagering.<sup>6</sup>

Of the states having gaming casinos, only Colorado and South Dakota have limited stakes gaming. Colorado's maximum single bet is \$5 and South Dakota's is \$100.



FY 2003-04 Collections: \$235.2 million.

Enacted: 1937.

<u>Citations</u> Article X, Sections 17 and 19, Colorado Constitution; Title 39, Article 22, C.R.S.

Rate: 4.63 percent.

**<u>Tax Base</u>**: Federal taxable income (exceptions apply to interstate corporations).

<u>Administration</u>: Department of Revenue. The tax return is due the  $15^{th}$  day of the fourth month following the close of the corporation's fiscal year.

**Disposition of Revenue:** One-third of one percent of federal taxable income is credited to the State Education Fund. The remaining moneys are credited to the General Fund.

### Comparison with Other States, FY 2003-04:

Corporate Income Tax Collections (per \$1,000 income)

State	Rank	<u>Tax</u>
Alaska	1	\$15.74
U.S. Average	n/a	\$15.74 \$3.34
Colorado	43	\$1.51
4 States	50	<b>\$</b> 0.00

10 ..... Gaming Tax

Income Tax -- Corporate ..... 11

### Federal Tax Rates for 2004:

### **Corporate Tax Rates**

Taxable	Income	Тах
First \$50,000		15 percent
Above:	Up to:	
\$50,000	\$75,000	\$7,500 + 25% of amount above \$50,000
\$75,000	\$100,000	\$13,750 + 34% of amount above \$75,000
\$100,000	\$335,000	\$22,250 + 39% of amount above \$100,000
\$335,000	\$10,000,000	\$113,900 + 34% of amount above \$335,000
\$10,000,000	\$15,000,000	\$3,400,000 + 35% of amount above \$10,000,000
\$15,000,000	\$18,333,333	\$5,150,000 + 38% of amount above \$15,000,000
Over \$18,333,	333	35 percent

FY 2003-04 Collections: \$3,449.9 million.

Enacted: 1937.

<u>Citations</u>: Article X, Sections 17 and 19, Colorado Constitution; Title 39, Article 22, C.R.S.

Rate: 4.63 percent.

**<u>Tax Base</u>**: Federal taxable income as modified by adding or subtracting the following amounts.

Additions:

- + amounts withdrawn from Medical Savings Accounts (MSAs);
- + any fiduciary adjustment or partnership modification which increases federal taxable income;
- + federal deduction for conservation easements when Colorado credits are claimed;
- + federal deduction for expenses at certain clubs;
- + interest income from non-Colorado state or local bonds;
- + lump-sum distributions from pension plans; and
- + state income tax included in federal itemized deductions.

12 ..... Income Tax -- Corporate

#### Subtractions:

- any fiduciary adjustment or partnership modification reducing federal taxable income;
- capital gains from Colorado sources;
- contributions to qualified state tuition programs;
- contributions to a state MSA if not claimed as a deduction on the federal return;
- gain or loss from the sale of property having a higher Colorado basis than federal basis;
- interest income from state "investment deposits" up to \$20,000;
- marriage penalty of \$1,500 (adjustment applies to a joint return where the federal standard deduction is claimed);
- pension, annuity, and self-retirement income for persons 65 and older up to \$24,000; \$20,000 for persons age 55-64;
- state income tax refund or credit for overpayment; and
- United States government interest.

Alternative minimum tax: In addition to the 4.63 percent flat tax, an alternative minimum tax (AMT) is imposed at a rate of 3.47 percent. The AMT is imposed on the federal alternative minimum taxable income after applying Colorado modifications. The AMT is payable only to the extent it is in excess of the normal tax.

14 ..... Income Tax — Individual

Administration: Department of Revenue. The due date is April 15<sup>th</sup> unless an extension is granted by the Department of Revenue.

**Disposition of Revenue:** One-third of one percent of federal taxable income is credited to the State Education Fund. The remaining moneys are credited to the General Fund.

### Comparison with Other States, FY 2003-04:

### **Individual Income Tax Collections**

(per \$1,000 income)

State	<u>Rank</u>	<u>Tax</u>	
Oregon	1	<b>\$</b> 41.65	
Colorado	29	\$21.68	
U.S. Average	n/a	\$21.11	
7 States	50	<b>\$</b> 0.00	

### Federal Income Tax Rates for 2004:

### Federal Tax Rates for Single Filers

Taxable Income	Tax:	
First \$7,150	10 percent	
Above:	Up to:	
\$7,150	\$29,050	\$715 + 15% of amount above \$7,150
\$29,050	\$70,350	\$4,000 + 25% of amount above \$29,050
\$70,350	\$146,750	\$14,325 + 28% of amount above \$70,350
\$146,750	\$319,100	\$35,717 + 33% of amount above \$146,750
Over \$319,100		\$92,592.50 + 35% of amount above \$319,100

Income Tax --- Individual ...... 15

### Federal Tax Rates for Married Filers

Taxable Income	Tax:	
First \$14,300	10 percent	
Above:	Up to:	
\$14,300	\$58,100	\$1,430 + 15% of amount above \$14,300
\$58,100	\$117,250	\$8,000 + 25% of amount above \$58,100
\$117,250	\$178,850	\$22,787.50 + 28% of amount above \$117,250
\$178,650	\$319,100	\$39,979.50 + 33% of amount above \$178,650
Over \$319,100	÷	\$86,328 + 35% of amount above \$319,100

### Personal Exemption: \$3,100.

### **Basic Standard Deduction for 2004:**

Filing Status	Amount
Head of household	<b>\$</b> 7,150
surviving spouse	



The income tax credits are grouped by filing status.

### **Corporate Filers**

Credit		Amount
Colorado coal		\$1 per ton purchased in excess of 1988 purchases.
Crops or livestock		25% of charitable contribution up to \$1,000.
New business facility		\$50 for each new employee and an additional \$50 for each \$100,000 of investment in a new business facility up to 50% of tax liability. (Rural counties are allowed a \$100 credit for new employees and investment).
New investment	_	1% of investment
Old investment		10% of the federal tax credit.
Impact assistance		value of eligible contribution to a local government to mitigate impact problems related to mining or milling operations.

16 ..... Income Tax — Individual

Income Tax Credits ..... 17

### Individual Filers<sup>7</sup>

The Address of

.

Individual Filers <sup>7</sup>		Contaminated land — redevelopment	Investment up to \$300,000 as follows: 50% of first
Credit	Amount	(municipalities with a population of 10,000)	\$100,000; 30% of next \$100,000; 20% of next \$100,000.
Child care/child tax —	Up to 50% of the federal credit claimed. <sup>8</sup>	Employer child —	10% of investment in tangible property.
Colorado minimum — tax	12% of the federal prior year's minimum tax credit.	Historic preservation —	20% of costs up to \$50,000.
Long-term care —	25% of insurance premium paid, up to \$150 per policy.	Rural technology	10% of investment up to \$100,000 to provide Internet access in designated rural areas.
Other state taxes —	Percentage based on taxes paid to another state(s).	School-to-Career — Program	10% of investment in qualified program.
Plastic recycling	20% of expenditures up to		9

### **Corporate and Individual Filers**

\$10,000.

### estment up to to provide cess in rural areas. estment in rogram. Enterprise Zone Filers<sup>9</sup>

Amount

		* <u>****</u>		
Credit	Amount	Economic develop	ment —	-
Alternative fuel vehicle conversion	<ul> <li>50% - 85% of differen actual cost.</li> </ul>	plan tial or		to \$100,000 for economic development, including assistance for homeless persons or a non-profit or
Alternative fuel refueling facility	<ul> <li>Up to 62.5% of constru- or acquisition cost, lim to \$400,000 over 5 year</li> </ul>	nited		government-funded community development project.
Child care services	— 50% of the monetary	Investment		3% of investment.
contribution up to \$100,000.	0,000. Job training		10% of training costs.	
Child care facilities	<ul> <li>20% of investment in tangible property.</li> </ul>	New business facility		\$500 for each new employee hired (\$2,500 if
Colorado Works Program	<ul> <li>— 20% of employer's exp</li> </ul>	benses.		facility is located in an enhanced rural enterprise zone) plus \$200 for each
Conservation easement	<ul> <li>Fair market value up to \$260,000.</li> </ul>	0		employee who is insured under a health insurance plan provided by the employer.
18	Income Tax	Credits Income Tax Credits		

Credit

New business agricultural processing facility	-	\$1,000 for each new employee hired (\$3,500 if facility is located in an enhanced rural enterprise zone).
Research and development	-	3% of increased research and development costs.

Rehabilitation of vacant buildings ---- 25% of the cost up to \$50,000 for buildings at least 20 years old and vacant for two years.

Credits Claimed for FY 2003-04 (in millions)
Corporations: Credits
Subtotal: \$16.7
Individuals: Credits \$216.7 Enterprise Zone Credits 10.7
Subtotal: \$227.4
Total credits claimed \$244.1

Income Tax Checkoffs

Colorado taxpayers can contribute to certain programs through "Colorado Checkoff." Taxpayers can donate a portion of their income tax refund or increase the amount owed on their tax return. The average contribution and total amount of contributions received by checkoffs during FY 2003-04 follow.

### Colorado Checkoff Programs (FY 2003-04 Contributions)

	Contril	outions
Fund	Average	Total
Nongame and Endangered Wildlife	\$9.95	\$308,804
Domestic Abuse	\$9.49	\$252,911
Pet Overpopulation	\$9.03	\$187,298
Homeless Prevention Activities	\$8.67	\$186,211
Special Olympics	\$9.08	\$184,092
Watershed Protection	\$6.91	\$96,800
Family Resource Centers	\$7.29	\$80,316
Court Appointed Special Advocates	\$7.87	\$77,378
Western Colorado State Veterans' Cemetery	\$5.89	\$60,705
U.S. Olympic Committee <sup>10</sup>	\$5.02	\$39,753
Child Care <sup>11</sup>	\$9.74	\$8,701
Total	\$8.09	\$1,482,969
Income Tax Checkoffs		

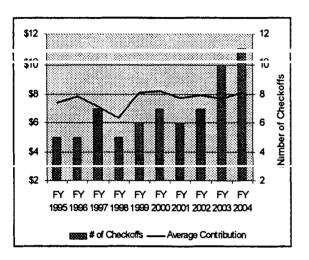
20 ..... Income Tax Credits

From FY 1994-95 to FY 2003-04, as the number of checkoffs has increased, the average individual contribution has stayed about the

same.

Average Individual Contributions and Annual Checkoffs FY 1994-95 to FY 2003-04

(Inflation adjusted)



The following 11 checkoffs are scheduled to appear on the 2004 income tax form:

- ✓ Colorado State Fair,
- Colorado Watershed Protection Fund;
- ✓ Court Appointed Special Advocates Fund;
- ✓ Domestic Abuse Program Fund;
- ✓ Family Resource Centers Fund;
- ✓ Homeless Prevention Fund;
- ✓ Nongame and Endangered Wildlife Fund;
- ✓ Organ Donation Awareness;
- ✓ Pet Overpopulation Fund;
- ✓ Special Olympics Colorado, and
- ✓ Western Colorado Veterans' Cemetery Fund.



FY 2003-04 Collections: \$175.9 million.

Enacted: 1913.

ĥ

.

ĵ.

<u>Citations</u>: Sections 10-3-209, 10-3.5-105, 10-5-111, and 10-6-128, C.R.S.

<u>**Tax Base:**</u> This tax is imposed on the gross amount of all premiums.

**<u>Rates</u>**: Vary by type of company and insurance as follows:

Company/Insurance Type	Tax Rate
Captive companies Companies maintaining a home office in Colorado	
Other companies not exempted Surplus line insurance	

Administration: Division of Insurance, Department of Regulatory Agencies. Taxes are due March 1<sup>st</sup> for the preceding calendar year.

**<u>Disposition of Revenue</u>**: Credited to the General Fund.

<u>**Tax Credit</u></u>: Insurance companies may claim tax credits against the insurance premiums tax for any investment in Certified Capital Companies (CAPCOs), the Colorado Venture Capital Authority, or CoverColorado. The total amount of the credits is capped at \$200 million and is spread over a ten-year period through FY 2014-15.<sup>12</sup></u>** 

22 ..... Income Tax Checkoffs

### Comparison with Other States, FY 2003-04:

### Insurance Premiums Tax Collections (per \$1,000 income)

<u>State</u>	<u>Rank</u>	<u>Tax</u>
Nevada	1	<b>\$2.75</b>
U.S. Average	n/a	\$1.45
Colorado	40	\$1.13
Oregon	50	\$0.51

Liquor Tax

### FY 2003-04 Collections: \$30.9 million.

Enacted: 1935.

Citations: Section 12-47-503, C.R.S.

Tax Base: Alcoholic beverages.

**<u>Rates</u>**: Vary by type of beverage as follows:

Beverage	Tax Rate

Beer Colorado vinous liquors	8¢ per gallon
(1 <sup>st</sup> 9,000 liters)	8¢ per gallon 8¢ per gallon 8.33¢ per liter

### **Exemptions**:

- fermented malt beverages or vinous liquor made for family use (not for sale);
- sacramental wines sold and used for religious purposes;
- --- up to one gallon of an alcoholic beverage brought from a foreign country; and
- wines sold at public auctions.

<u>Administration</u>: Department of Revenue. Taxes are due from the manufacturer or first wholesaler on the  $20^{th}$  day of each month for the preceding month's sales.

24 ..... Insurance Premiums Tax

**Disposition of Revenue:** After the requirements of the Old Age Pension Fund are satisfied, the remainder is credited to the General Fund. Of the 13.33 cent per liter tax on Colorado wines, 6 cents per liter is credited to the Wine Industry Development Fund. Of the 8.33 cent per liter tax on all other wines, 1 cent per liter is credited to the Wine Industry Development Fund.

#### Comparison with Other States, FY 2003-04:

### Liquor Tax Collections (per \$1,000 income)

State	Rank	Tax
Alaska	1	\$1.31
U.S. Average	n/a	<b>\$</b> 0.49
Colorado	43	\$0.20
Wyoming	50	\$0.08

### Federal Tax Rates for 2004:

Beer (any alcohol content) \$18.00 per barrel (about 33¢ per 6-pack)
Distilled spirits \$13.50 per proof gallon <sup>3</sup>
Hard cider \$0.226 per gallon
Wines: 14% or less alcohol \$1.07 per gallon 14% to 21% alcohol \$1.57 per gallon 21% to 24% alcohol \$3.15 per gallon Artificially carbonated wine \$3.30 per gallon
Champagne and other sparkling wines \$3.40 per gallon

## Pari-Mutuel Racing Tax

FY 2003-04 Collections: \$4.4 million.

Enacted: 1947.

1

Citations: Title 12, Article 60, Part 7, C.R.S.

Tax Base: Gross receipts from wagering on horse and greyhound racing events (handle) prior to the distribution of the winnings.

Rates and Disposition of Revenue: Vary by event as follows:

Distribution and Event T	<u>ax Rate</u>
Distribution to the General Fund:	
Greyhound - Simulcast and Live	
all wagers	4.5%
Horse Racing - Simulcast	
all wagers	. 0.75%
Horse Racing - Live, the greater of:	
all wagers	0.75%
per race day	. \$2,500
Distribution to CSU School of Veterinary Medic used for equine research): Horse Racing - Simulcast	ine (to be
all "exotic" wagers	. 0.25%
Held in escrow for the Horse Owners and Breed Horse Racing - Simulcast	ers Fund:
all "win, place, or show" wagers	. 0.50%
all "exotic" wagers	

26 ..... Liquor Tax

<u>Administration</u>: Department of Revenue. Operators must remit taxes on the day of the event. Horse Owners and Breeders Fund moneys are remitted on the  $15^{th}$  day of each month for the preceding month's events. Distributions to CSU are due on the  $10^{th}$  of each month, for the preceding month.

#### Comparison with Other States, FY 2003-04:

### Pari-Mutuel Tax Collections

(per \$1,000 income)

State	Rank	<u>Tax</u>
West Virginia	1	\$0.33
U.S. Average	n/a	\$0.03
Colorado	23	\$0.03
14 States	50	<b>\$</b> 0.00



FY 2003-04 Collections: \$0.5 million.14

Enacted: 1931.

Citations: Section 42-3-134 (21), C.R.S.

<u>**Tax Base</u>:** Passenger miles traveled by passenger buses with a capacity of 15 or more passengers.</u>

**<u>Rates</u>:** One mill for each passenger mile traveled (\$0.001 multiplied by the number of passengers multiplied by the number of Colorado miles).


In lieu of the passenger-mile tax, a temporary certificate of public convenience and necessity can be obtained for a \$7.50 fee. Passenger buses registered in another state making occasional trips to Colorado may obtain a trip permit for an \$18.75 fee or the amount of the passenger-mile tax due, whichever is greater.

**Exemptions:** The tax does not apply to passenger service rendered within a city, city and county, or incorporated town by a company that engages in mass transit.

Administration: Department of Revenue. A quarterly tax return is due on the last day of the month for the preceding quarter.

**Disposition of Revenue:** Revenues are credited to the Highway Users Tax Fund.

28 ..... Pari-Mutuel Racing Tax



<u>FY 2003-04 Collections</u>: Sales: \$1,771.0 million; Use: \$137.3 million.

Enacted: Sales Tax, 1935; Use Tax, 1937

<u>Citations</u>: Title 39, Article 26, Part 1 (Sales Tax) and Part 2 (Use Tax), C.R.S.

<u>**Tax Base:</u>** Gross receipts from sales of tangible personal property, certain services, and charges or costs of storing, using, or consuming tangible personal property purchased at retail.</u>

### Rate: 2.9 percent.

**Exemptions:** Since 1935, 67 types of sales/use tax exemptions have been enacted. These exemptions amounted to an estimated \$537.8 million in FY 2003-04. The following 11 types of sales accounted for 94 percent of the total amount exempted.

Exemptions Revenue Impact
(in millions)
Food for off-premises consumption \$194.7
Gasoline and special fuel 118.6
Fuel for residential heat, light, and power 41.1
Prescription drugs 30.2
Governmental units
Machinery or tools used in manufacturing 25.6
Cigarettes
Sales to charitable organizations 22.6
Energy used for industry or manufacturing 7.1
Certain medical supplies and equipment 6.0
Printers ink and newsprint 5.7
Sub-total \$505.8
Other types of sales <sup>15</sup> 32.0
Total Exemptions \$537.8
30 Sales and Use Tax

Administration: Department of Revenue. State sales and use taxes are collected by merchants when a transaction occurs. Whenever taxes due are \$300 or more, the tax is paid monthly on the  $20^{\text{th}}$  day of the following month. Taxpayers with liabilities less than \$300 per month pay quarterly and the tax is paid by the  $20^{\text{th}}$  day after the quarter ends. Wholesalers file annually. Retailers are entitled to retain 2.33 percent of the taxes to cover collection expenses.<sup>16</sup>

**Disposition of Revenue:** After the requirements of the Old Age Pension Fund are satisfied, the remainder is credited to the General Fund. When certain revenue conditions are met, 10 percent of state sales and use tax revenue is transferred to the State Highway Fund.

### Comparison with Other States, FY 2003-04:

### State Sales and Use Tax Collections (per \$1,000 income)

State	<u>Rank</u>	Tax
Hawaii	1	<b>\$</b> 49.40
U.S. Average	n/a	\$21.23
Colorado	44	\$12.11
5 States	50	<b>\$</b> 0.00



FY 2003-04 Collections: \$119.1 million.

**Enacted:** 1977

Citations: Title 39, Article 29, C.R.S.

Tax Base: The severance tax is imposed on the production or extraction of metallic minerals, molybdenum, oil and gas, oil shale, and coal.

- --

<b><u>Rates</u>:</b> Vary by mineral type as follows:		
Mineral, Ore, or Other Tax Rate		
Coal (assessed on tons per quarter):		
First 300,000 tons exempt		
Over 300,000 tons \$0.54 per ton		
Metallic Minerals (assessed on gross income)		
First \$19 million exempt		
Over \$19 million 2.25%		
Molybdenum:		
First 625,000 tons exempt		
Over 625,000 tons 5¢ per ton		
Oil and Gas (assessed on net producer gains):		
15 barrels or less per day (oil) or 90,000 cubic feet or		
less (gas) per producing day exempt		
Under \$25,000		
<b>\$</b> 25,000 - <b>\$</b> 99,999 <b>\$</b> 500 + 3% over <b>\$</b> 25k		
\$100,000 - \$299,999 \$2,750 + 4% over \$100k		
Over \$300,000 \$10,750 + 5% over \$300k		
Oil Shale (gross proceeds; based on years of operation		
beginning 180 days after production):		
First 15,000 tons per day or the first 10,000 barrels per		
day, whichever is greater exempt		
First year		
Second year		
Third year		
Fourth year		

Administration: Department of Revenue. Taxes are collected annually on or before the 15<sup>th</sup> day of the fourth month following the end of the taxable year, except for molybdenum which must be filed by the 15<sup>th</sup> day of the month following the end of a quarter.

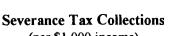
Disposition of Revenue: Credited to the State Severance Tax Fund, Local Government Severance Tax Fund, and General Fund (percentages vary by mineral type or fuel).

Tax Credits: Allowed against a company's state severance tax liability.

Credit		Amount
Coal	_	50% of the severance tax liability for coal produced by underground mines and an additional 50% for lignitic coal.
Impact assistance	_	Contributions to local governments to mitigate social and economic impacts tied to mineral development activities.
Metallic minerals		Property taxes paid capped at 50% of the state severance tax liability.
Oil and gas		87.5% of all property taxes paid except those imposed on equipment and facilities used for production, transportation, and storage.

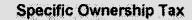
32 ..... Severance Tax

### Comparison with Other States, FY 2003-04:



(per	\$1	,000	income)
------	-----	------	---------

State	Rank	Tax
Wyoming	1	\$42.68
U.S. Average	n/a	\$0.67
Colorado	15	\$0.58
16 States	50	\$0.00



**FY 2003-04 Collections:** \$10.0 million state; \$448.3 million local government revenue for CY 2003.<sup>17</sup>

Enacted: 1937.

<u>Citations</u>: Article X, Section 6, Colorado Constitution; Title 42, Article 3, C.R.S.

**<u>Tax Base</u>**: Motor vehicles operated on any highway in the state.

**<u>Rates</u>**: Vary by Class A, B, or C and age of vehicle as follows:<sup>18</sup>

#### Vehicle Class and Age Tax Rate

Trucks (A & B) and passenger motor vehicles (C):		
1 <sup>st</sup> year 2.10%		
2 <sup>nd</sup> year 1.50%		
3 <sup>rd</sup> year 1.20%		
4 <sup>th</sup> year		
$5^{th} - 9^{th}$ year:		
trucks $\ldots$ the greater of 0.45% or \$10.00		
passenger motor vehicles		
$10^{th}$ year and over\$3		

Above percentages are applied as follows:

#### Trucks:

empty wt. >16,000 lbs. .... actual purchase price empty wt. 16,000 lbs or less ..... 75% of MSRP

34 ..... Severance Tax


### **Exemptions**:

- --- farm tractors and implements used in agricultural operations;
- firefighting and police ambulances and patrol wagons;
- -- mobile homes;
- mobile machinery and self-propelled construction equipment not operated on highways if the equipment is listed with and assessed by the county assessor;
- vehicles of non-resident military personnel stationed in Colorado;<sup>19</sup>
- one Class B and one Class C vehicle weighing less than 6,500 pounds owned by a disabled veteran, veteran with a Purple Heart, or P.O.W.;
- U.S. and Colorado government vehicles including vehicles leased by the state; and
- vehicles displaying plates issued by the U.S. Armed Forces in a foreign country (45-day exemption).

Administration: Class A vehicle taxes (interstate commercial carriers) are collected by the Colorado Department of Revenue and are due no later than January 1<sup>st</sup> of each year. Counties collect taxes for all other motor vehicles classes, which are due at the time of registration each year.

36 ..... Specific Ownership Tax

**Disposition of Revenue:** Revenue from Class A vehicles is apportioned to the counties according to the number of miles of state highways within their jurisdiction. Revenues from all other vehicle classes are collected by counties and apportioned annually among the county and each political subdivision located within the county based upon the proportion of property taxes levied within the county during the preceding calendar year.



FY 2003-04 Collections: \$12.0 million.

Enacted: 1986.

<u>Citations</u>: Article X, Section 21, Colorado Constitution; Title 39, Article 28.5, C.R.S.

<u>**Tax Base:</u>** Smoking and chewing tobaccos, such as cigars, pipe tobacco, cheroots, snuff, and plug or twist tobacco. Cigarettes are excluded.</u>

**<u>Rates</u>:** Effective January 1, 2005, 40 percent of the manufacturer's list price or the invoice price paid by the distributor to a manufacturer or supplier.

Administration: Department of Revenue. Distributors must file a "Tobacco Products Tax Return" on a quarterly basis. The return and tax payment must be filed by the 20<sup>th</sup> day of the month following the reporting quarter.

**Disposition of Revenue:** Half of the tax is credited to the General Fund after the requirements of the Old Age Pension Fund are satisfied. The remaining half is targeted for state and local health care and tobacco-related programs.

### Comparison with Other States, FY 2003-04:

See Cigarette Tax.

#### 38 ..... Tobacco Products Tax

### Federal Tax Rates for 2004:

 Chewing Tobacco
 19.5¢ per pound

 Cigars
 Large (more than 3 lbs. per 1,000):


 20.72% of wholesale capped at \$48.75 per 1,000

 Small (3 lbs. or less per 1,000):

 \$1.83 per 1,000

 Pipe Tobacco
 1.0969¢ per pound

 Snuff
 58.5¢ per pound



FY 2003-04 Collections: \$352.9 million.

Enacted: 1936.

<u>Citations</u>: Title 8, Article 76, and Section 8-70-103 (26), C.R.S.

<u>**Tax Base</u>**: The first \$10,000 of annual earnings paid by public and private employers to employees.</u>

**<u>Rates</u>**: Based on employer history and balance in the Unemployment Insurance Trust Fund.

### Employer Tax Rate

Regular rates (based on the history of benefits paid to a employer's former employees relative to taxes paid):

Most first-year employers	
Other employers	
Solvency tax <sup>20</sup>	
(1st year in effect)	. 0.000% to 0.011%
(2nd year in effect)	. 0.000% to 0.022%
(3rd year in effect)	. 0.000% to 0.033%
(4th year in effect)	. 0.000% to 0.044%
(5th year in effect)	. 0.000% to 0.054%

Administration: Division of Employment and Training, Department of Labor and Employment. Employers pay taxes quarterly for each calendar year the employer is subject to the tax.

**Disposition of Revenue:** Credited to the Unemployment Insurance Trust Fund.

• • • •

40 ..... Unemployment Insurance Tax



FY 2003-04 Collections: \$52.7 million.

Enacted: 1945.

<u>Citations</u>: Title 8, Article 46, Part 1, C.R.S. -Subsequent Injury Fund; Part 2, C.R.S. -Colorado Major Medical Insurance Act.

<u>**Tax Base</u>**: Insurance premiums paid by persons, partnerships, associations, corporations, captive insurance companies/carriers, and employers acting as self insurers who insure their employees against liability for personal injury or death.</u>

**Rates and Disposition of Revenue:** Annually adjusted. The total tax, with surcharges, beginning July 1, 2004, is 3.818 percent, which is distributed as follows:

Distribution	Tax Rate or Surcharge
Premium Cost Containment Subsequent Injury and Majo	Fund <sup>21</sup> 0.030% r
Medical Insurance Fund .	
Workers' Compensation Casi	h Fund 0.900%
Total assessed on premiums	
Plus:	
Subsequent Injury and Majo	r Medical

Workers' Compensation Tax ..... 41

Administration: Department of Labor and Employment, Division of Workers' Compensation Employer Services. Taxes are paid biannually and are due 30 days after the close of the employment periods (January 1 through June 30, and July 1 through December 31).

State Property Tax Relief Programs

There are three state programs that either reduce or defer payment of property taxes for qualifying senior citizens. One of the three programs also benefits disabled persons.

**Property Tax/Rent and Heat/Fuel Grant Program.** This program is administered by the Department of Revenue and rebates property taxes or rent and heating expenses paid by qualifying low-income senior and disabled persons.

Available to: Colorado residents age 65 or older or a surviving spouse at least age 58 by December 31 of the year the grant is claimed; Colorado residents who are disabled for the entire year for which the grant is claimed. Grants are phased out when income for single filers exceeds \$11,000 or income for married filers exceeds \$14,700.

<u>Qualifying persons must file</u>: Form 104 PTC with the Department of Revenue each year the grant is claimed.

**<u>Program allows</u>**: up to \$600 for property taxes paid or 20 percent of actual rent paid and \$192 for heat/fuel expenses actually paid.

*Property Tax Deferral Program*. This program allows seniors to annually defer payment of property taxes on their personal residence and is administered by the Department of Treasury.

42 ..... Worker's Compensation Tax

State Property Tax Relief Programs ...... 43

<u>Available to</u>: Colorado residents age 65 or older or a surviving spouse at least age 60 by January 1 of the year the deferral is claimed.

<u>**Oualifying persons must file:**</u> An application with the county treasurer each year property taxes are deferred.

<u>**Program allows:**</u> Filers to defer or postpone the payment of their property taxes and special assessments on their residence, townhouse, condominium, or mobile home. In general, the amount deferred, plus interest, is due after the property is sold or the mortgage changes hands.

*Colorado's Homestead Exemption.* This program exempts a portion of the taxable value of a home for seniors who have owned and occupied their home for the preceding ten years. This program is administered by the Division of Property Taxation. The General Assembly temporarily suspended the program for the 2003 through 2005 property tax years. The exemption is scheduled to be reinstated in property tax year 2006.

<u>Available to</u>: Colorado residents age 65 or older by January 1 of the year the exemption is claimed. There is no age requirement for an unmarried surviving spouse of a previously qualified individual.

<u>**Qualifying persons must file:**</u> An application with the county assessor by July 15 the first year the exemption is claimed.

**<u>Program allows</u>**: Filers to exempt up to one-half of the first \$200,000 of a home's value from property taxation.

44 ...... State Property Tax Relief Programs



### **End Notes**

- 1. The federal phase out of the estate tax credit will eliminate state revenues from this source beginning FY 2006-07.
- 2. Crop dusters using a private airstrip can receive a refund equal to 50% of the gallonage taxes paid.
- 3. State law requires at least 6.5 percent of gaming revenue be distributed annually to the Local Government Limited Gaming Impact Fund. The distribution was temporarily suspended for FY 2003-04. However, proceeds from the tax amnesty program allowed for the money to be paid back to the fund.
- 4. Distribution to the State Highway Fund is at the discretion of the legislature.
- 5. State law requires that 0.2 percent of gaming revenue be distributed annually to the Tourism Promotion Fund. The distribution was suspended for FY 2003-04.
- 6. National Conference of State Legislatures 2004 survey.
- 7. Includes fiduciaries, such as estates and trusts, and certain businesses, such as sole proprietorships and limited liability companies.
- 8. This credit is subject to income limitations.
- 9. An enterprise zone is an economically distressed area for which special tax incentives are offered. Enterprise zone credits can be claimed by both individuals and corporations.
- 10. This checkoff did not meet the contribution threshold and will not appear on the 2004 income tax form.

- 11. This checkoff last appeared on the 2002 income tax form because it did not meet the contribution threshold to appear on the 2003 income tax form. Contribution amounts for FY 2003-04 represent carryover late and amended returns only.
- 12. For additional information on the CAPCO program, please see Legislative Council Staff Issue Brief 04-09, "The CAPCO Program and 2004 Legislation."
- 13. A proof gallon is a liquid gallon consisting of 50 percent alcohol. The current rate of \$13.50 per proof gallon results in a tax of about 21 cents per ounce of alcohol.
- 14. Collection amount is excluded from the summary of total tax collections on pages 1 and 2 because a portion of these revenues is fee-based.
- 15. Of the 67 exemptions, three are TABOR refund mechanisms that are not available or included in the amounts for FY 2003-04.
- 16. This percentage increases to 3.33 percent for sales after June 30, 2005.
- 17. Collection amounts are excluded from revenues in the summary of total tax collections on pages 1 and 2 of this report because local governments retain the revenues generated from the tax.
- 18. For tax purposes, a truck, truck tractor, trailer, or semitrailer that is classified as an interstate commercial carrier and used to transport persons or property over public highways in the state is a Class A motor vehicle. Trucks not included in Class A (non-interstate commercial carriers) are Class B motor vehicles. Passenger automobiles are Class C motor vehicles. Utility and camper trailers and certain mobile machinery are Class D and F motor

vehicle types and are not included in this booklet. There is no longer a Class E category.

- 19. Federal Soldiers and Sailors Civil Relief Act (SSCRA).
- 20. The solvency tax is levied when the Unemployment Insurance Trust Fund balance falls below 0.9 percent of total private wages. Based on the December 2004 LCS forecast, the solvency tax will be effective in CYs 2004 through 2007.
- 21. Self-insured employers are not subject to this surcharge and pay a total rate equal to 3.788 percent.

46 ..... End Notes